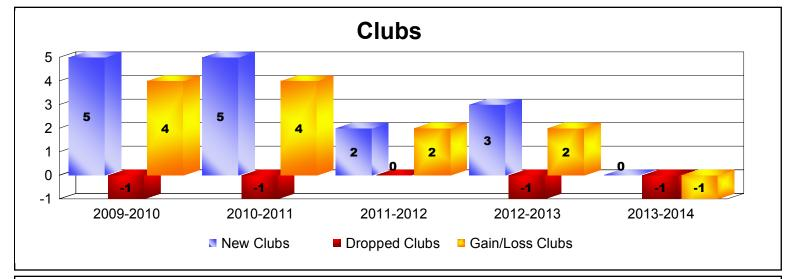
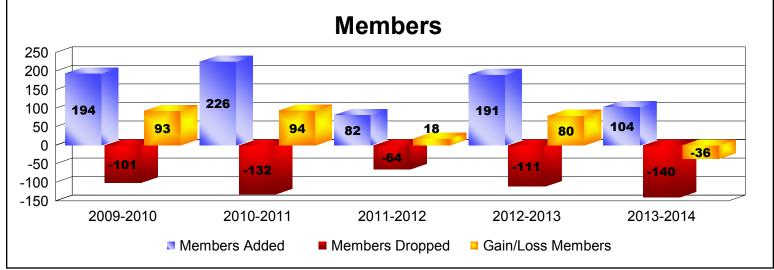
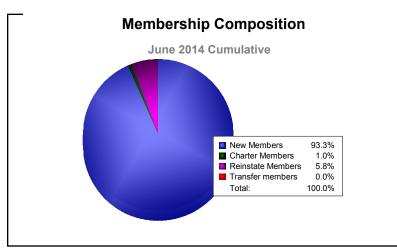
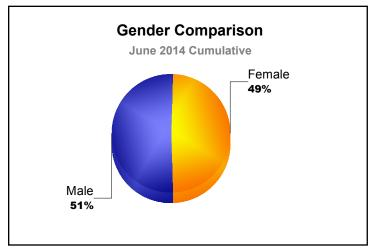
District 416 As of June 2014 Cumulative

Year	New Clubs	Dropped Clubs	Gain/ Loss Clubs	New Members	Charter Members	Reinstate Members	Transfer Members	Total Member Added	Total Members Dropped	Gain/ Loss Members
2009-2010	5	-1	4	59	115	18	2	194	-101	93
2010-2011	5	-1	4	79	118	27	2	226	-132	94
2011-2012	2	0	2	35	45	2	0	82	-64	18
2012-2013	3	-1	2	112	73	1	5	191	-111	80
2013-2014	0	-1	-1	97	1	6	0	104	-140	-36
Average	3	-1	2	76	70	11	2	159	-110	50









MBR0065 Page 1 of 1 9/2/2014 12:31:49PM